# **Hidden Voices**

An Analysis of Student Conversations about DEIB in Higher Education







## **Our Panelists**



April Arnold
Executive Director
Associated Colleges
of Illinois



**Liz Gross** CEO + Founder Campus Sonar



DJ Pepito Chavez
Senior Director of
Research and
Innovation
Society for College
and University
Planning

# Welcome, ACI Members & Community

Associated Colleges of Illinois supports member colleges and universities by advancing independent liberal arts and sciences education and helping underserved students succeed in college, career, and life.



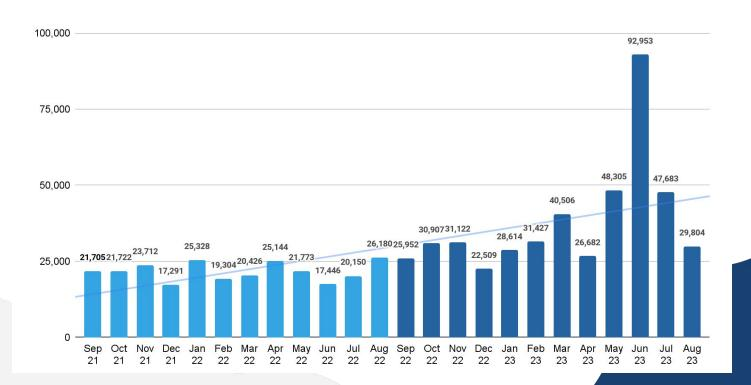


# Understanding Higher Ed DEIB Convos

- Social listening research to inform SCUP's transformation and thought leadership strategies
- 700,000+ first-person mentions from September 2021 August 2023
- Select research questions:
  - How do students and non-student individuals talk about DEIB in higher ed?
  - How are the DEIB conversations in higher ed changing over time?
  - What are the narratives most strongly associated with positive or negative sentiment?

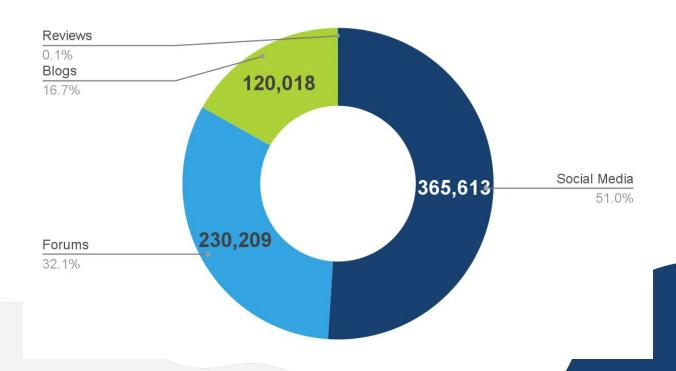


## **DEIB Conversation Increasing**





## Significant Forum & Social Media





## **Prevalent Topics Mirror Current Events**

- Florida law banning colleges and universities from spending on DEI (May 2023)
- Supreme Court affirmative action in college admissions decision (summer 2023)
- Student loan debt relief reversal.
- Gender studies (as a slur)



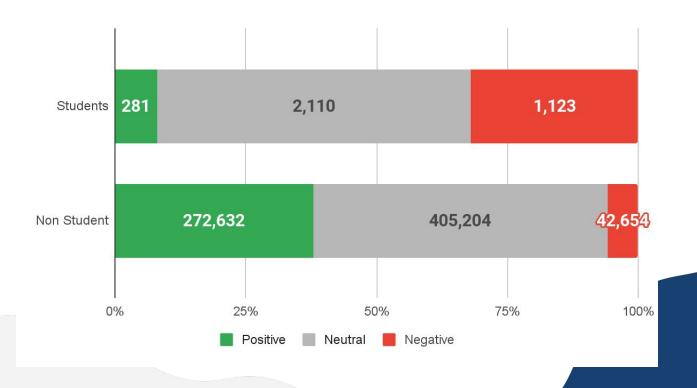
### **Hidden Voices: Current Students**

#### .5% of mentions self-identified as current students

- Top phrases:
  - Access to higher education
  - College student
  - Community college
  - College campus
  - Gender studies



## **Hidden Voices: Current Students**





# Hidden Voices: Marginalized Identities

#### .7% of mentions self-identified with one or more historically underserved backgrounds

- $\circ$  LGTBQIA+ = 44.8%
  - 40% intersectional with other identities
  - Top theme: gender identity
- o Black/African-American = 29.4%
  - Top themes: critical race theory, shifting enrollment to HBCUs
- Asian/Asian-American = 10.9%
- Multi-Racial/Other Ethnic = 8.3%
- Hispanic/Latino/@/x/e = 6.2%



## **Activating This Data**

- What can we learn from this conversation to propel planning efforts on campus?
- How do you create the conditions for safe,
   in-depth scanning for student voices and needs?
- What opportunities do institutions and communities have in celebrating the "in-between"?

Feel free to add questions in the Q&A box or comments in the chat



### **Connect and Learn**

#### **Campus Sonar**

Download our latest social intelligence report on public trust, and subscribe to our newsletter at <a href="mailto:campussonar.com">campussonar.com</a>

#### **SCUP**

Learn more about integrated planning at <a href="mailto:scup.org">scup.org</a> or email dj.pepito@scup.org

### How we work together

Download our case study at

<u>campussonar.com/our-work-scup</u>

